## Registration micro-credential Knowledge graphs

For this micro-credential, you register and make an enrolment application via OASIS (the student administration system of Ghent University).

To complete this, you go through the following steps:

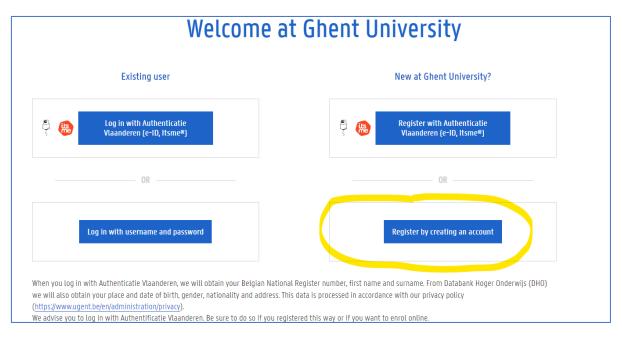
1. Use the direct link:

## https://oasis.ugent.be/oasis-web/registratie?0&target=inschrijven&aj=2024&arCode=ECKGKG

2. If you have a **Belgian e-ID**, choose 'Register with Authentication Flanders' (e-ID, Itsme). This way we immediately have all your details and we can complete your registration quickly.



If you don't have a Belgian identity card, choose 'Register by creating an account'.



3. Apply for enrolment.



4. Select the left block "Apply as a degree student".



Non-EU participants will get the following screen: here you have to fill in 'NO', save and continue. Reason: this course does not entitle you to a long stay student visa. More info see \*

## Residency and visa

| Currently, I am granted | l refugee status or subs | idiary protection status by the Belgian authorities.   |
|-------------------------|--------------------------|--|
| Yes                     |                          |  |
| O No                    |                          |  |
| I am a national from a  | non-EU country and I a   | m required to apply for a visa for entry into Belgium. |
| Yes                     |                          |  |
| O No                    |                          |  |
|                         |                          |  |
| back to overview        | save and continue        |  |

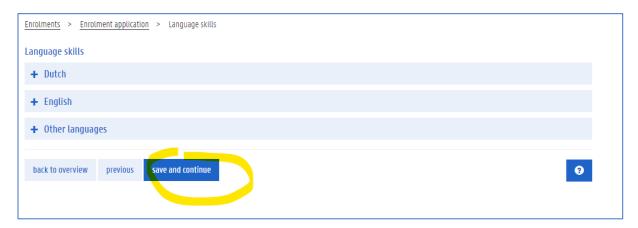
- 5. Now your educational background will be retrieved:
  - For participants with a Flemish secondary or higher education diploma, a link is automatically made here with the HO database, so this is almost always completed.
  - If you need to add your study history yourself: upload your highest obtained or most relevant diploma (with scan).



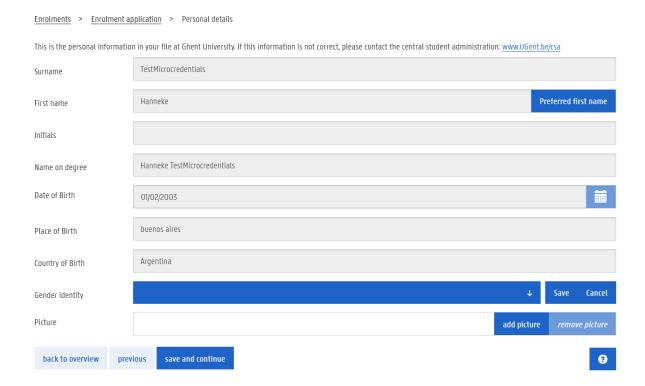
- 6. On the next page, enter step by step the information of the course you want to register for (see screenshot). Click on 'save and continue'.
  - If you use the direct link, this information is already completed for you.



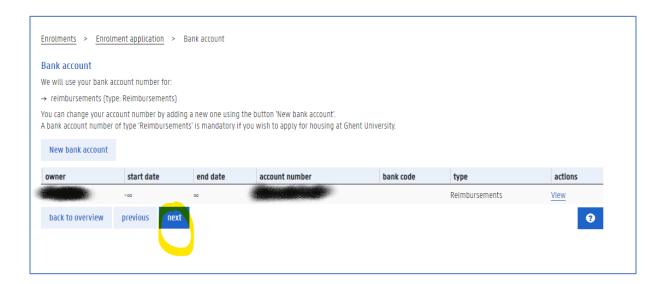
7. You get the possibility to add your language skills. For this micro-credential, you can leave out this step and immediately click 'save and continue'. This is because there are no language requirements to be checked for this micro-credential.



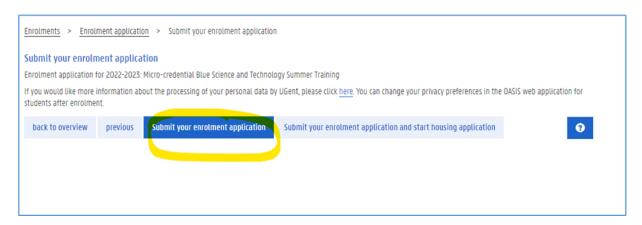
8. Next, check your personal data and add a photo for your student card (Tip: <u>How to take a proper passport photo?</u>). Then select 'Save and continue'.



9. Next, add your bank details and then click 'next'.



10. Click on 'submit your enrolment application'.



- 11. As a last step, you will be able to click 'Enrol' if you registered with Authenticatie Vlaanderen. If you registered with an account, you will be asked to send a scan of your id or passport to <a href="mailto:enrol@ugent.be">enrol@ugent.be</a>. Behind the scenes we will then put everything in order so that you can still enrol online.
- 12. If your enrolment is successful, you will receive a welcome email within the hour with info for a smooth start.

When crossing the external borders, some nationals must be in possession of a visa: <u>Visa for non-EEA students (including doctoral scholarship holders) — For prospective students — Ghent University (ugent.be)</u>

For this course, a **short-stay visa (Schengen visa)** is needed. This course does not entitle you to a long stay student visa.

More info about visa voor non-EEA students:

If you wish to stay in Belgium for up to 90 days, you may have to apply for a Schengen visa depending on your nationality.

<u>Schengen area</u>: List of the Schengen countries.

Check to verify if you need a Schengen visa.

Applications can be introduced up to 90 days in advance and at least 15 calendar days prior to the intended departure date.

 $\underline{\text{Here}}$  you find general information and  $\underline{\text{here}}$  you find specific information on the Belgian situation.